## **U.S. LNG Exports & Market Impacts**

Steven Winberg
Assistant Secretary
Office of Fossil Energy

Session 1 – Demand Creation in Emerging Countries and Regions September 26, 2019





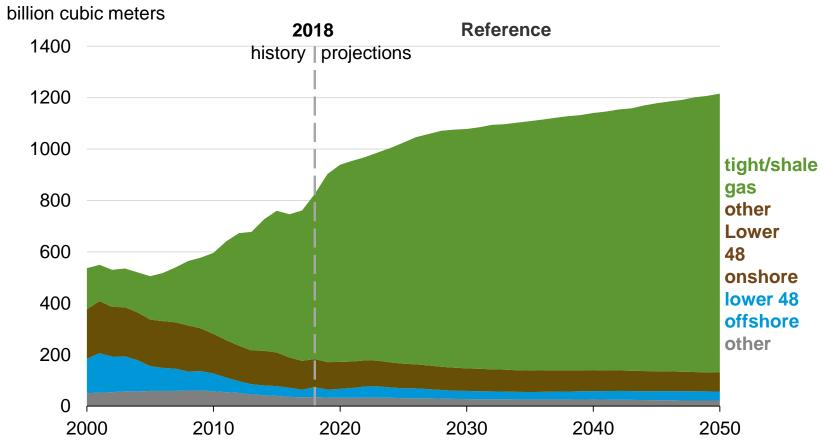






# U.S. NATURAL GAS PRODUCTION HAS RISEN OVER 50% SINCE 2000 AND WILL HAVE MORE THAN DOUBLED BY 2050

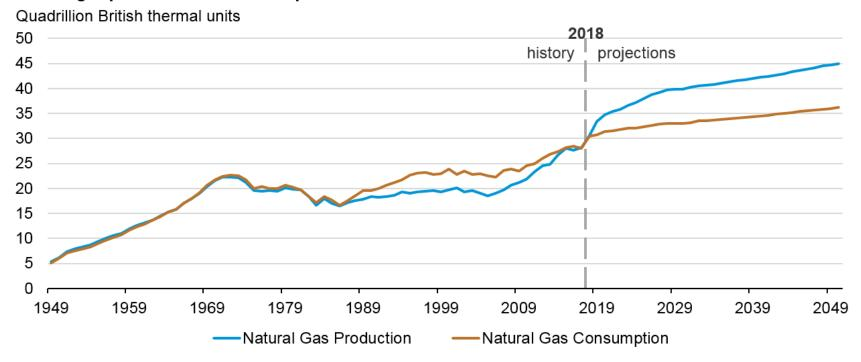
## **Energy Information Administration Annual Energy Outlook 2019 Dry natural gas production by type**





### NATURAL GAS PRODUCTION CONTINUES TO EXCEED CONSUMPTION

#### Natural gas production and consumption

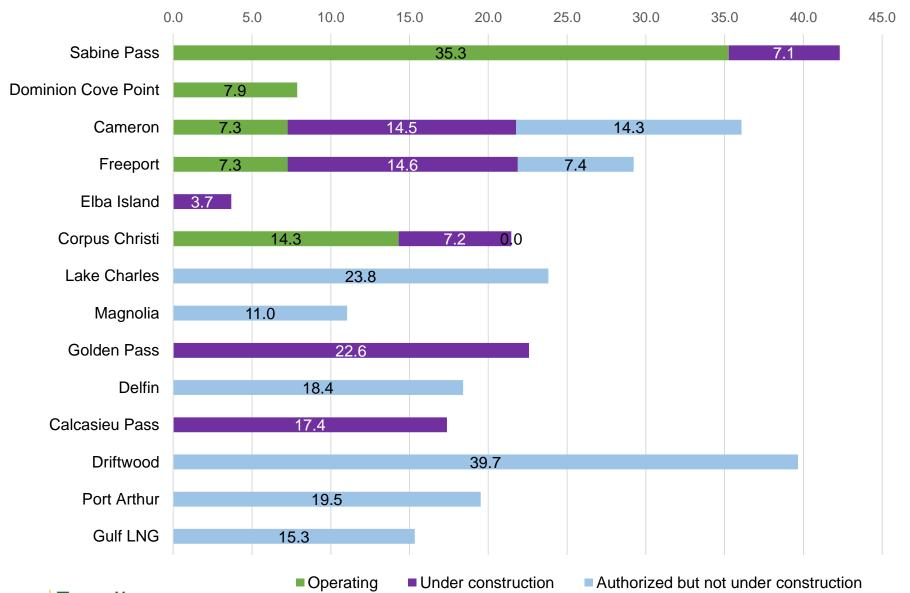


Source: U.S. Energy Information Administration, Monthly Energy Review and Annual Energy Outlook 2019



## PERMITTED U.S. LNG PROJECTS

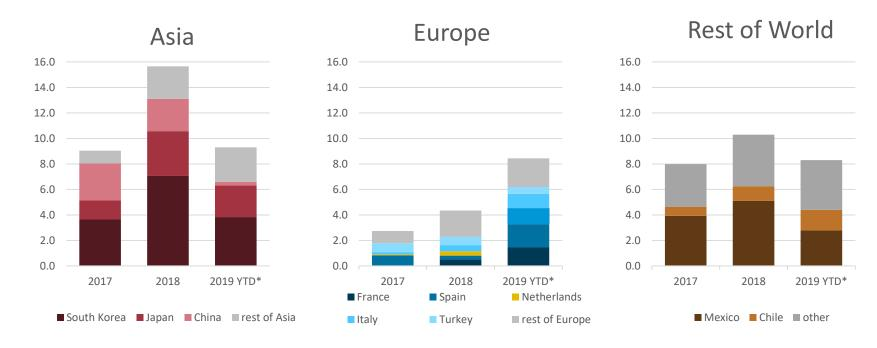
BILLION CUBIC METERS PER YEAR (EST)





### U.S. LNG EXPORTS ARE HAVING A GLOBAL REACH

## U.S. Exports of Liquefied Natural Gas (January 2017 – July 2019) Billion Cubic Meters



<sup>\*</sup>Full-year data for 2017 & 2018; Partial-year data (Jan-Jul) for 2019

Source: U.S. Department of Energy, Office of Fossil Energy, Data to July 2019

